General Specifications

Cables (for ProSafe-RS)



GS 32Q06M10-31E

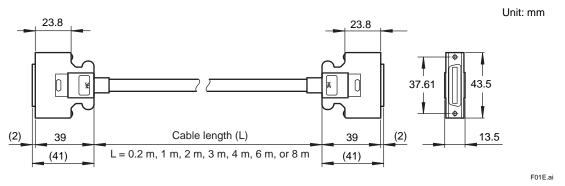
■ GENERAL

This GS provides the specifications for cables used in the ProSafe-RS system.

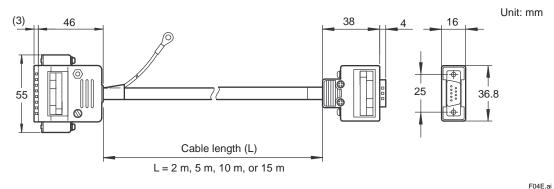
DIMENSIONS

Cables

YCB301 ESB Bus Cable



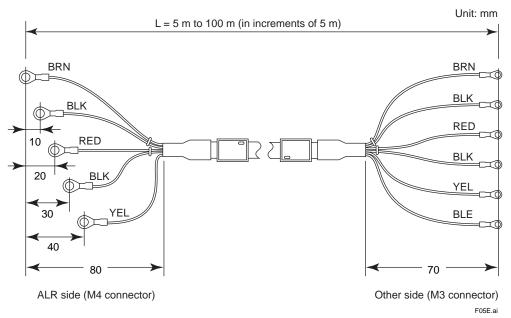
AKB131, AKB132, AKB135, AKB136 RS-232C Cables for Start-Stop Asynchronous Communications (for ALR111 Communications Module)



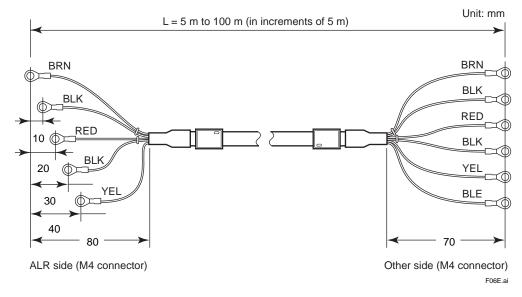
Note: An FG connection wire is attached to the other side connector of the AKB131 and AKB132 cables.



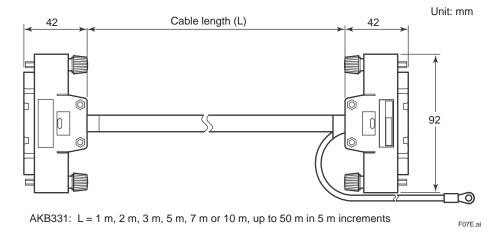
AKB161 RS-422/RS-485 Cable (for ALR121 Communications Module)

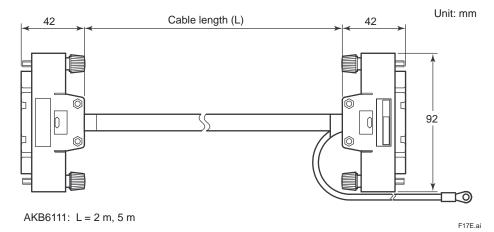


AKB162 RS-422/RS-485 Cable (for ALR121 Communications Module)

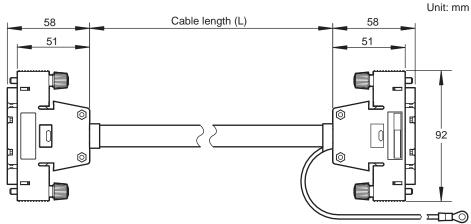


AKB331 Signal Cable (50-50 pins)





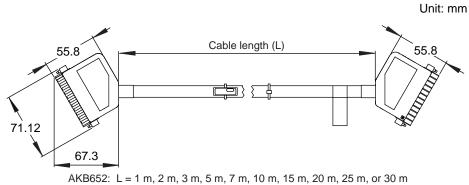
AKB651 Signal Cable (50-50 pins)



AKB651: L = 1 m, 2 m, 3 m, 5 m, 7 m or 10 m, up to 30 m in 5 m increments

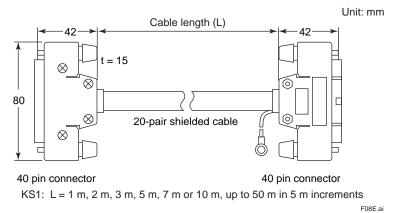
F15E.ai

AKB652 Signal Cable (12 pins)



F16E.ai

KS1 Cable (40-40 pins)



Nominal tolerances:

Nominal tolerance is \pm 0.8 mm for the dimensions of 0.5 mm or more and 120 mm or less, and the combined nominaltolerance is \pm 1.5 mm.

The nominal tolerance is in accordance with JEM 1459 for the dimensions over 120 mm.

Nominal tolerances of cable length:

When the reference dimension is less than or equal to 3000 mm, its nominal tolerance is +5%, -0%. When the reference dimension is over 3000 mm, its nominal tolerance is +3% or +1m(whichever is smaller), -0%.

MODEL AND SUFFIX CODES

EBS Bus Cable

		Description
Model	YCB301	ESB Bus Cable
	-C020	Length: 20 cm
	-C100	Length: 1 m
	-C200	Length: 2 m
Suffix Codes	-C300	Length: 3 m
	-C400	Length: 4 m
	-C600	Length: 6 m
	-C800	Length: 8 m

RS-232C Modem Cable (for connection between ALR111 and modem)

		Description
Model	AKB131	For connecting RS circuit isolated devices; RS-232C modem cable for start-stop asynchronous communications (9-25 pins)(for connection between ALR111 and modem)
	-M002	Length: 2 m
Suffix	-M005	Length: 5 m
Codes	-M010	Length: 10 m
	-M015	Length: 15 m

		Description
Model	AKB132	RS-232C null modem cable for start-stop asynchronous communications (9-25 pins)(for connection between ALR111 and RS-232C device)
	-M002	Length: 2 m
Suffix	-M005	Length: 5 m
Codes	-M010	Length: 10 m
	-M015	Length: 15 m

RS-232C Null Modem Cable (for connection between ALR111 and RS-232C device)

RS-232C Modem Cable (for connection between ALR111 and modem)

		Description
Model	AKB135	RS-232C modem cable for start-stop asynchronous communications (9-25 pins)(for connection between ALR111 and modem)
	-M002	Length: 2 m
Suffix	-M005	Length: 5 m
Codes	-M010	Length: 10 m
	-M015	Length: 15 m

RS-232C Null Modem Cable (for connection between ALR111 and RS-232C device)

		Description
Model	AKB136	RS-232C null modem cable for start-stop asynchronous communications (9-25 pins)(for connection between ALR111 and RS-232C device)
	-M002	Length: 2 m
Suffix	-M005	Length: 5 m
Codes	-M010	Length: 10 m
	-M015	Length: 15 m

Signal Cables

		Description
Model	AKB161	RS-422/RS-485 Cable Used between ALM side (M4 terminal) and other side (M3 terminal)
Suffix Code	-M 🗆 🗆	Enter multiples of 5 in the (the cable comes in 5-m increments). Maximum length: 100 m (suffix code: -M100)

		Description
Model	AKB162	RS-422/RS-485 Cable Used between ALR side (M4 terminal) and other side (M4 terminal)
Suffix Code	-M 🗆 🗆	Enter multiples of 5 in the (the cable comes in 5-m increments). Maximum length: 100 m (suffix code: -M100)

		Description
Model	AKB331	Signal Cable (50-50 pins) (for connection between SDV144/SDV531/SDV53A/SDV541/SAT145 and Terminal Board)
	-M001	Length: 1 m
	-M002	Length: 2 m
	-M003	Length: 3 m
	-M005	Length: 5 m
	-M007	Length: 7 m
	-M010	Length: 10 m
Suffix	-M015	Length: 15 m
Codes	-M020	Length: 20 m
	-M025	Length: 25 m
	-M030	Length: 30 m
	-M035	Length: 35 m
	-M040	Length: 40 m
	-M045	Length: 45 m
	-M050	Length: 50 m
	/SDV144	Special cable for SDV144 (for ProSafe-RS)
	/SDV53L	Special cable for SDV531-L (for ProSafe-RS)
Option Codes	/SDV53A	Special cable for SDV53A (for ProSafe-RS)
00000	/SDV541	Special cable for SDV541 (for ProSafe-RS)
	/SAT14	Special cable for SAT145 (for ProSafe-RS)

Note: When connecting AKB331 with SDV531, SDV53A or SDV541, check if the cable length of AKB331 is proper or not, referring to "Terminal Board is connected" of "■ LIMITATIONS ON DIGITAL OUTPUT MODULE CONNECTIONS" in "ProSafe-RS Outline of I/O Modulesv (for FIO)" (GS 32P06K60-01EN).

Note: A mechanism to prevent wrong type I/O module insertion is supported. When you select option code /SDV144, /SDV53L, /SDV53A, /SDV541 and /SAT14, the same model I/O module with /PRP prevention pin of false insertion option can be used. For example, AKB331-M003/SDV144 can be used only with SDV144 that have /PRP prevention pin of false insertion option.

		Description
Model	AKB611	Signal Cable (for connections between SAR145 and Terminal Board)
Suffix	-M002	Cable length : 2 m
Code	-M005	Cable length : 5 m
Option Code	/SAR14	Special cable for SAR145 (for ProSafe-RS) (*1)

*1: Specify option code "/SAR14" to prevent mistakes at the time of false insertion.

<<Contents>> <<Index>>

		Description
Model	AKB651	Signal Cable (50-50 pins) (for connections between SDV521/SDV531-L/SDV53A/SDV541 and Terminal Board)
	-M001	Length: 1 m
	-M002	Length: 2 m
	-M003	Length: 3 m
	-M005	Length: 5 m
Suffix	-M007	Length: 7 m
Codes	-M010	Length: 10 m
	-M015	Length: 15 m
	-M020	Length: 20 m
	-M025	Length: 25m
	-M030	Length: 30 m
	/SDV521	Special cable for SDV521 (for ProSafe-RS)
Option Codes	/DV53L	Special cable for SDV531-L (for ProSafe-RS)
	/DV53A	Special cable for SDV53A (for ProSafe-RS)
	/DV541	Special cable for SDV541 (for ProSafe-RS)

Note: When connecting AKB651 with SDV521, SDV531-L, SDV53A or SDV541 check if the cable length of AKB651 is proper or not, referring to "Terminal Board is connected" of "■ LIMITATIONS ON DIGITAL OUTPUT MODULE CONNECTIONS" in "ProSafe-RS Outline of I/O Modules (for FIO)" (GS 32P06K60-01EN).
 Note: A mechanism to prevent wrong type I/O module insertion is supported. When you select option code /SDV521, /DV53L, /DV53A and /DV541, the same model I/O module with /PRP prevention pin of false insertion option can be used. For example, AKB651-M003/DV53L can be used only with SDV531-L that have /PRP prevention pin of false insertion option.

		Description
Model	AKB652	Signal Cable (for connections between SDV526 and Terminal Board)
	-M001	Length: 1 m
	-M002	Length: 2 m
	-M003	Length: 3 m
	-M005	Length: 5 m
Suffix	-M007	Length: 7 m
Codes	-M010	Length: 10 m
	-M015	Length: 15 m
	-M020	Length: 20 m
	-M025	Length: 25 m
	-M030	Length: 30 m
Option Code	/SDV526	Special cable for SDV526 (for ProSafe-RS) (*1)

Note: When connecting AKB652 with SDV526, check if the cable length of AKB652 is proper or not, referring to "Terminal Board is connected" of "■ LIMITATIONS ON DIGITAL OUTPUT MODULE CONNECTIONS" in "ProSafe-RS Outline of I/O Modules (for FIO)" (GS 32P06K60-01EN).

*1: Specify option code "/SDV526" to prevent mistakes at the time of false insertion. 7

		Description
Model	KS1	Signal Cable (40-40 pins)
	-01	Length: 1 m
	-02	Length: 2 m
	-03	Length: 3 m
	-05	Length: 5 m
	-07	Length: 7 m
	-10	Length: up to 10 m (*1)
Suffix	-15	Length: 15 m
Codes	-20	Length: 20 m
	-25	Length: 25 m
	-30	Length: 30 m
	-35	Length: 35 m
	-40	Length: 40 m
	-45	Length: 45 m
	-50	Length: 50 m
Style Code	*В	Style B
	/SAI143	Special cable for SAI143 (for ProSafe-RS)
Option Codes	/SAI533	Special cable for SAI533 (for ProSafe-RS)
	/SAV144	Special cable for SAV144 (for ProSafe-RS)

*1: "Length: up to 10 m" means the customer can specify the cable length that is not exceeding the 10 meters. For example, 8 m or 9 m can be specified when KS1-10*B is selected.

Note: A mechanism to prevent wrong type I/O module insertion is supported. When you select option code /SAI143, SAI533 and / SAV144, the same model I/O module with /PRP prevention pin of false insertion option can be used. For example, KS1-03/ SAI143 can be used only with SAI143 that have /PRP prevention pin of false insertion option.

CONFORMITY STANDARDS

Refer to "ProSafe-RS Standards Compliant Models" (GS 32P01B60-01EN).

ORDERING INFORMATION

Specify the model, suffix code(s), and option code(s).

TRADEMARK ACKNOWLEDGMENT

The names of corporations, organizations, products and logos herein are either registered trademarks or trademarks of Yokogawa Electric Corporation and their respective holders.